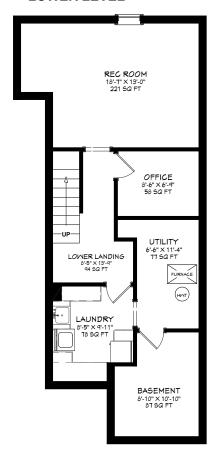
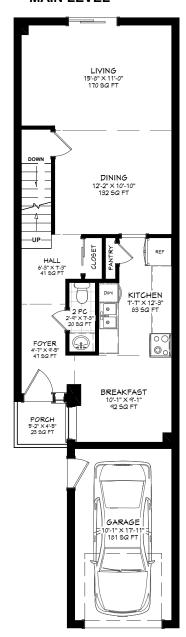
25 LUNSFIELD CRESCENT



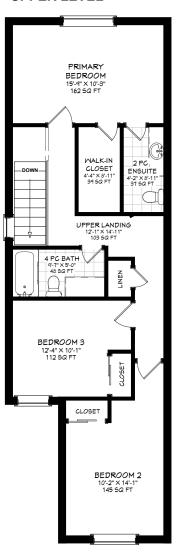




MAIN LEVEL LIVING AREA



UPPER LEVEL LIVING AREA



Prospective purchasers should satisfy themselves as to the accuracy of the information contained in this feature sheet. All measurements are approximate. The statements contained herein are based on sources which we believe are reliable, but for which we assume no responsibility.